

GOVERNMENT OF KARNATAKA

DEPARTMENT OF HEALTH & FAMILY WELFARE

COVID-19

MEDIA BULLETIN

DATE: 07-05-2023

The first case of Corona Virus infection, which has caused a pandemic resulting in catastrophic health implications and human miseries throughout the globe, was detected in state on 08.03.2020. It was a case of international traveler returning to Bengaluru Urban.

A robust surveillance system with elaborate contingency plan is in place for limiting the spread of the disease.

In the fight against COVID-19 pandemic an effective intervention in the form of COVID vaccination has been implemented in Karnataka since January 16th 2021 as per Government of India operational guidelines.

The state is addressing the ongoing challenge of COVID 19 through the 5 pillars of Management i.e., "Test- Track- Treat- Vaccinate and Adherence to COVID Appropriate Behaviour".

1	Today's Discharges	83
2	Total Discharges	4046242
3	Today's Tests Conducted	13221
4	Total Tests Conducted	70717893
5	Today's Positives	73
6	Total Active Cases	670
7	Deaths Reported Today	0
8	Total Covid Deaths	40309
9	Total Positive Cases	4087263
10	Positivity Rate for the day	0.55%
11	Weekly Total Positivity Rate [#]	1.16%
12	Case Fatality Rate (CFR) for the day	0.00
13	Weekly Case Fatality Rate [#]	0.31%


From 01-05-2023 to 07-05-2023

		СИМИ	LATIVE					
SI. No	Intl Airport	No of Intl flights	No of passengers	Passenger tested	Result Recived	Positive Reports	Positive (May -2023)	Positive since 2020
1	Bengaluru	27	5643	120	118	1	7	3666
2	Managaluru	4	741	15	0	0	0	678

	Particulars	Cumulative
Α	Total Passengers screened at Air ports	2867451
В	Total Passengers tested at Airports	83958









COVID-19 Vaccination coverage report as on 07.05.2023 (3:30 PM) Source: CoWIN Portal district wise report								
	Day 841 (till 3:30 PM)	Cumulative (16.01.2021 to 07.05.2023)						
Achievement of HCW 1st dose	0	766654						
Achievement of HCW 2nd dose	0	767122						
Achievement of HCW Precaution Dose	0	545257						
Achievement of FLW 1st dose	0	946409						
Achievement of FLW 2nd dose	0	949625						
Achievement of FLW Precaution Dose	0	610747						
Achievement of 12-14 years 1st dose	0	2325324						
Achievement of 12-14 years 2nd dose	1	2150846						
Achievement of 15-17 years 1st dose	0	2816433						
Achievement of 15-17 years 2nd dose	0	2719847						
Achievement of 18-44 years 1st dose	2	29396791						
Achievement of 18-44 years 2nd dose	0	29576399						
Achievement of 44-59yrs 1st dose	0	11601257						
Achievement of 44-59yrs 2nd dose	0	11776643						
Achievement of above 60 years 1st dose	0	7321568						
Achievement of above 60 years 2nd dose	0	7450863						
Achievement of 18+ years Precaution Dose	0	6716662						
Achievement of 60+ years Precaution Dose	0	3711334						
Achievement of > 45 years 1st dose	0	18922825						
Achievement of > 45 years 2nd dose	0	19227506						
Total 1st dose administered	2	55174436						
Total 2nd dose administered	1	55391345						
Total Precaution Doses administered	0	11584000						
Total Achievement	3	122149781						
Severe AEFIs	0	2						
Serious AEFIs	0	23						

LABORATORY DATA

Test done details -06-05-2023							
Date	Rapid Antigen Detection Test	RT PCR & Other methods	Total Test				
Today	5869	7352	13221				
Cumulative Total (For 2023 till today)	404886	582459	987345				
Cumulative Total (For 2022)	3165442	9977684	13143126				
Cumulative Total (For year 2021)	6954678	35436679	42391357				
Cumulative Total (for year 2020)	3726803	10469262	14196065				
Cumulative Total (Tilldate)	14251809	56466084	70717893				

	Genome Sequencing COVID -19 Variants identified till date.										
SI. No.	VoC/Vol	March 2021- Dec-		Jan-2022- Dec-2022		Jan-Mar-2023		Apr-23		Grand Total	
		VOC reported	% contribution	VOC reported	% contribution	VOC reported	% contribution	VOC reported	% contribution	VOC reported	% contribution
1	Alpha	156	3.50%	•	-	-		-		156	0.78%
2	Beta	8	0.20%		-	-				8	0.03%
3	Delta & its Sublineages	4027	90.70%	599	4.02%					4626	23.09%
4	Others (ETA/kappa/ pango)	184	4.10%	961	6.45%	115	26.86%	32	11.30%	1292	6.45%
5	Omicron of Which	66	1.50%	13319	89.50%	313	73.13%	251	88.69%	13949	69.63%
5a	BA 1.1.529	62	93.90.%	1809	13.58%	2	0.63%			1873	13.42%
5b	BA1	4	6.10%	132	0.99%					136	0.97%
5c	BA2	-		9904	74.53%	16	5.11%			9920	71.11%
5d	ВА3	-	-	19	0.14%		0.00%	2	0.79%	21	0.15%
5e	BA4	-	-	102	0.76%	0	0.00%			102	0.73%
5F	BA5		-	1132	8.49%		0.00%			1132	8.11%
	(i) XBB			221	1.65%	295	94.24%	158	99.20%	765	5.48%
	Total	4441		14879		428		283		20031	

^{*}Data received from SSU.









Programmatic Updates

Mental Health Counselling Data (held on 06.05.2023)

No of patients counselled	Cumulative No of patients counselled
0	2808439

1	Karnataka has operationalised State Control Room & District Control Room for real time monitoring, address COWIN portal issues, AEFI queries and media scanning.
02	"Corona Watch" Mobile AP-P- can be downloaded from https://covid19.karnataka.gov. in In this app you can see
	the spots visited by Positive Patients up to 14 days Prior to testing Positive. Also, it shows the nearest First
	Respondent Hospitals and Helpline numbers.
03	During the COVID-19 lockdown period, for assisting public on fever, cold, cough & respiratory Problems
	a unique helpline Number 14410 called "Apthamitra" has been started by Government of Karnataka. 210 lines
	have been reserved for receiving calls of COVID-19.
04	To know the Result of the Covid test using SRF ID, please followthe link-
	https://www.covidwar.karnataka.gov.in/service1

Appeal to Public: Any individual who has been in personal contact with COVID-19 infected person must remain in Home Isolation irrespective of having any symptoms or not. Also, should self-notify if symptomatic to nearest Government Hospital or free call "Aptamitra" Helpline 14410. Follow COVID appropriate behavior such as maintain personal hygiene, wear mask covering both nose and mouth, use tissue paper/handkerchief while coughing or sneezing, frequently wash hands with soap and water or use hand sanitizer, maintain social distance and avoid attending mass social gatherings etc.,

Help us to Help you←----------→Stay Home, Be Safe
Let us fight COVID-19 together

All the Guidelines and Advisories are available at State Health and Family Welfare Department Website:

https://karunadu.karnataka.gov.in/hfw/kannada/Pages/covid-19.aspx

Govt. of Karnataka Official COVID-19 Information Website:

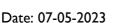
http://covid19.karnataka.gov.in

Date: 07-05-2023

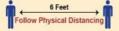
COVID-19 Vaccination Program Information:


Cumulative till 07.05.2023, 3:30 PM (Source: District wise coverage in CoWIN Portal) Achievement of 12-14 Achieve ment of 15-17 Achievement of 18-44 District Achievement Health Care Worker Achievement of 45+ years **Total Achievement** of 18+ years of 60+ years Total Doses 1st Dose 2nd Dose 1st Dose 2nd Dose 1st Dose SLNo 1st Dose 2nd Dose 1st Dose 2nd Dose 1st Dose 2nd Dose 1st Dose 2nd Dose 2nd Dose RRMP 382052 373683 Belagavi Mysore Bellary Tumkur Kalaburgi Vijayapura Dakshina Kannada Dharwad Hassar Bagalkot Mandya Raichur Bangalore Urban Chitradurga Shimoga Bidar Davanagere Kolar Haveri Koppal Uttar Kannada Uduni Chikkaballapur Yadgir Bangalore Rura Ramanagara Chikamagalu Gadaq Chamarajanaga Kodagu 2325324 2150846 Total

District wise COVID-19 vaccination coverage











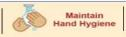
Get

	Districtwise Abstract of COVID-19								
SI. No	District Name	Today's Positives	Total Positives	Today's Discharges	Total Discharges	Total Active Cases	Today's Reported Covid Deaths	Total Covid Deaths	Death due to Non-Covid reasons
1	Bagalakote	0	41315	0	40946	0	0	369	0
2	Ballari	1	117788	0	115979	14	0	1793	2
3	Belagavi	0	101940	3	100932	0	0	1006	2
4	Bengaluru Rural	5	80778	0	79817	47	0	914	0
5	Bengaluru urban	22	1886118	55	1868720	400	0	16997	1
6	Bidar	0	30117	0	29692	1	0	420	4
7	Chamarajanagara	6	44473	0	43923	11	0	528	11
8	Chikkaballapura	0	56260	0	55795	2	0	462	1
9	Chikkamagaluru	0	58287	4	57875	5	0	407	0
10	Chitradurga	0	46715	0	46472	1	0	242	0
11	Dakshina Kannada	0	137311	1	135437	9	0	1855	10
12	Davanagere	3	58500	0	57864	7	0	629	0
13	Dharwada	0	86530	1	85108	2	0	1413	7
14	Gadag	2	30723	0	30379	5	0	339	0
15	Hassana	1	146012	0	144693	8	0	1309	2
16	Haveri	0	27304	0	26627	1	0	676	0
17	Kalaburagi	1	78005	0	77102	8	0	895	0
18	Kodagu	0	50927	0	50571	1	0	354	1
19	Kolara	3	64387	1	63716	4	0	667	0
20	Koppala	0	41621	0	41074	2	0	545	0
21	Mandya	1	102526	0	101812	2	0	712	0
22	Mysuru	5	234473	1	231867	30	0	2576	0
23	Raichuru	1	46478	1	46104	4	0	370	0
24	Ramanagara	0	31350	0	31001	0	0	349	0
25	Shivamogga	14	86080	13	84854	75	0	1150	1
26	Tumakuru	0	160970	0	159734	11	0	1225	0
27	Udupi	0	96502	2	95952	0	0	550	0
28	Uttara Kannada	8	72280	1	71445	15	0	820	0
26	Vijayanagar	0	146	0	142	4	0	0	0
30	Vijayapura	0	41283	0	40759	1	0	523	0
31	Yadagiri	0	30028	0	29817	0	0	211	0
32	Others*	0	36	0	33	0	0	3	0
	Total	73	4087263	83	4046242	670	0	40309	42











Annexure - I

	Today's Discharges						
Sl.No	District Name	Total	Patient Number*				
1	Bagalakote	0	0				
2	Ballari	0	0				
3	Belagavi	3	4143186 4143187 4143188				
4	Bengaluru Rural	0	0				
5	Bengaluru Urban	55	4143215 4143241 4143244 4143250 4143253 4143265 4143271 4143191 4143192 4143193 4143194 4143195 4143197 4143198 4143199 4143200 4143201 4143203 4143206 4143207 4143208 4143209 4143211 4143212 4143213 4143214 4143218 4143219 4143225 4143228 4143231 4143235 4143236 4143238 4143240 4143245 4143252 4143255 4143263 4143266 4143269 4143237 4143239 4143243 4143246 4143248 4143254 4143257 4143262 4143264 4143267 4143268 4143270 4143274 4143216				
6	Bidar	0	0				
7	Chamarajanagara	0	0				
8	Chikkaballapura	0	0				
9	Chikkamagaluru	4	4143153 4143156 4143158 4143159				
10	Chitradurga	0	0				
11	DakshinaKannada	1	4143229				
12	Davanagere	0	0				
13	Dharwada	1	4142373				
14	Gadag	0	0				
15	Hassana	0	0				
16	Haveri	0	0				
17	Kalaburagi	0	0				
18	Kodagu	0	0				
19	Kolara	1	4143771				
20	Koppala	0	0				
21	Mandya	0	4143233				
22	Mysuru Raichuru	1	4143305				
23		0	0				
25	Ramanagara Shivamogga	13	4143349 4143350 4143351 4143361 4143362 4143364 4143366 4143369 4143370 4143371 4143373 4143376 4143377				
26	Tumakuru	0	0				
27	Udupi	2	4143226 4143502				
28	Uttara Kannada	1	4143513				
29	Vijayanagar	0	0				
30	Vijayapura	0	0				
31	Yadagiri	0	0				
	Total	83					

^{*} Patient numbers are State P Code

Annexure – 2

No COVID-19 Death reported today.







